Honda Genuine Accessories

Applicable model CB1000R

REAR BRAKE AIR GUIDE KIT

P/N 08F62-MFN-100A

INSTALLATION INSTRUCTIONS

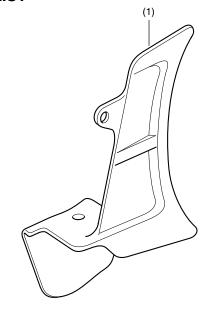
Publications No. **MII 13618**

Issue Date
October 2011

Honda Dealer:

Please give a copy of these instructions to your customer.

PARTS LIST



No.	Description	Qty
(1)	Rear brake air guide	1

TOOLS AND SUPPLIES REQUIRED

Hex wrench (5 mm)

Thread lock (medium strength)

Torque wrench

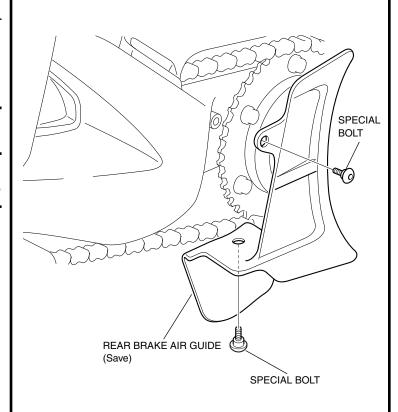
TORQUE CHART

Tighten all screws, bolts, and nuts to their specified torque values.

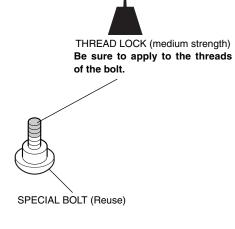
Item	N∙m	kgf∙m	lbf∙ft
Special bolt	4.2	0.4	3.1

INSTALLATION

1. Remove the original equipment rear brake air guide.



2. Apply thread lock to the mounting bolts as shown.



3. Install the accessory rear brake air guide in the reverse order of original component removal.